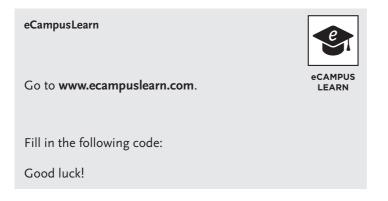


CAMPUS HANDBOOK

IVO DE PAUW BIEKE MASSELIS

Animation Maths

Lannoo Campus



Chapter I, David Ritter; 2, John Evans; 3, Wouter Verweirder; 4, Daryl Beggs, Juan Pablo Arancibia Medina; 5, Stephanie Berghaeuser; 6, Martin Walls; 7, 12, Wouter Tansens; 8, Danie Pratt; 9, Ivo De Pauw; 10, Caetano Lacerda; 11, Ken Munyard; 13, Bieke Masselis; 14, Boke Haide; 15, Waldemar Zielinski; 16, Detje Holger; 17, Cornelia Roessing; p.25, p.103, Wouter Tansens; p.48, Wouter Verweirder; p.52, Leo Storme; p.185, Bieke Masselis; p.268, Yu-Sung Chang; p.343, Angelo Fallein.

D/2021/45/69 – ISBN 978 94 014 7495 5 – NUR 918

Cover design: Keppie & Keppie Interior design: Ivo De Pauw, Bieke Masselis

© Ivo De Pauw, Bieke Masselis & Lannoo Publishers nv, Tielt, 2021.

LannooCampus Publishers is a subsidiary of Lannoo Publishers, the book and multimedia division of Lannoo Publishers nv.

All rights reserved.

No part of this publication may be reproduced and/or made public, by means of printing, photocopying, microfilm or any other means, without the prior written permission of the publisher.

LannooCampus Publishers Vaartkom 41 box 01.02 P.O. Box 23202 3000 Leuven I100 DS Amsterdam Belgium Netherlands www.lannoocampus.com This book is dedicated to Malaika.

"Sometimes I'm black, sometimes I'm white it all depends on who is on the other side there are things they cannot see and there are things I can not hide"

Bruno Deneckere (Someday, June 2006)

Contents

Acl	15	
Chapt	ter 1 · Arithmetic refresher	17
1.1	Algebra	18
	Real numbers	18
	Real polynomials	23
1.2	Equations in one variable	25
	Linear equations	25
	Quadratic equations	26
1.3	31	
1.4	Exercises	34
Chapt	ter 2 · Linear systems	37
2.1	Definitions	38
2.2	Methods for solving linear systems	40
	Solving by substitution	40
	Solving by elimination	41
2.3	Exercises	45
Chapt	ter 3 · Trigonometry	47
3.1	Angles	48
3.2	Triangles	50
3.3	Right triangle	54
3.4	Unit circle	55
3.5	Special angles	57
	Trigonometric ratios for an angle of $45^\circ = \frac{\pi}{4}$ rad	58
	Trigonometric ratios for an angle of $30^\circ = \frac{\pi}{6}$ rad	58
	Trigonometric ratios for an angle of $60^\circ = \frac{\pi}{3}$ rad	59
	Overview	59
3.6	Pairs of angles	60
3.7	Sum identities	60
3.8	Inverse trigonometric functions	63
3.9	Exercises	65

Chapt	ter 4 · Functions	67		
4.1	68			
4.2	Polynomial functions	69		
	Linear functions	69		
	Quadratic functions	71		
4.3	Intersection of functions	73		
4.4	Logarithmic functions	75		
4.5	5			
4.6	Trigonometric functions	78		
	Elementary sine function	78		
	General sine function	78		
	Transversal oscillations	82		
4.7	Inverse trigonometric functions	82		
	arcsine	82		
	arccosine	84		
	arctangent	84		
	atan2	85		
4.8	Maclaurin expansions	86		
4.9	Exercises	89		
Chapt	ter 5 · The Golden Section	91		
5.1	The golden number	92		
5.2	The golden section	94		
	The golden triangle	94		
	The golden rectangle	95		
	The golden spiral	96		
	The golden pentagon	98		
	The golden ellipse	98		
5.3	Golden arithmetic	99		
	Golden identities	99		
	The Fibonacci numbers	100		
5.4	The golden section worldwide	103		
5.5	Exercises	105		
Chapt	ter 6 · Coordinate systems	107		
-	Cartesian coordinates	108		
6.2	Parametric curves	108		
6.3	Polar coordinates	112		
6.4	Polar curves	115		
6.5	5 Exercises			

Chapt	ter 7 · Vectors	121
7.1	The concept of a vector	122
	Vectors as arrows	122
	Vectors as arrays	123
	Free vectors	126
	Base vectors	126
7.2	Addition of vectors	127
	Vectors as arrows	127
	Vectors as arrays	127
	Vector addition summarised	128
7.3	Scalar multiplication of vectors	129
	Vectors as arrows	129
	Vectors as arrays	129
	Scalar multiplication summarised	130
	Normalisation	130
	Properties	130
7.4	Vector subtraction	131
	Creating free vectors	131
	Euler's method for trajectories	132
7.5	Decomposition of vectors	133
	Decomposition of a plane vector	133
	Base vectors defined	134
7.6	Dot product	135
	Definition	135
	Geometric interpretation	136
	Orthogonality	139
7.7	Cross product	140
	Definition	140
	Geometric interpretation	142
	Parallelism	144
7.8	Normal vectors	145
7.9	Exercises	147

Chap	ter 8 · Parameters	149			
8.1	Parametric equations	150			
8.2	Vector equation of a line	151			
8.3	Intersecting straight lines	155			
8.4	Vector equation of a plane	157			
8.5					
Chap	ter 9 · Kinematics	163			
9.1	Measures	164			
9.2	Deltatime	165			
9.3	Translational motion	165			
	Rectilinear motion with constant velocity (RMCV)	168			
	Rectilinear motion with constant acceleration (RMCA)	168			
	Free fall	171			
	Summary	174			
9.4	Circular motion	176			
	Uniform circular motion (UCM)	176			
	Nonuniform circular motion (NCM)	183			
	Summary	186			
9.5	Planar curvilinear motion	187			
	Normal-tangential components	188			
	Radial-angular components	191			
9.6	Independence of Motion	194			
	Combined rectilinear motions with constant velocities	194			
	Projectile motion (PM)	195			
9.7	Exercises	200			
Chap	ter 10 · Collision detection	203			
10.1	Collision detection using circles and spheres	204			
	Circles and spheres	204			
	Intersecting line and circle	206			
	Intersecting circles and spheres	208			
10.2	? Collision detection using vectors	211			
	Location of a point with respect to other points	211			
	Altitude to a straight line	212			
	Altitude to a plane	214			
	Frame rate issues	216			
	Location of a point with respect to a polygon	217			
10.3	B Exercises	220			

Chapt	er 11 · Matrices	223
11.1	The concept of a matrix	224
11.2	Determinant of a square matrix	225
11.3	Addition and scalar multiplication of matrices	227
	Addition of matrices	227
	Scalar multiplication of a matrix	229
11.4	Transpose of a matrix	230
11.5	Dot product of matrices	230
	Introduction	230
	Condition	232
	Definition	232
	Properties	233
11.6	Inverse of a matrix	235
	Introduction	235
	Definition	235
	Conditions	236
	Row reduction	236
	Matrix inversion	237
	Inverse of a product	240
	Solving systems of linear equations	241
11.7	The Fibonacci operator	243
11.8	The matrix exponential	245
	Structures	245
	Matrix exponential	245
11.9	Exercises	247
Chapt	er 12 · Bezier curves	249
12.1	Vector equation of segments	250
	Linear Bezier segment	250
	Quadratic Bezier segment	251
	Cubic Bezier segment	252
	Bezier segments of higher degree	254
12.2	De Casteljau algorithm	255
12.3	Bezier curves	256
	Concatenation	256
	Linear transformations	258
	Illustrations	258
12.4	Matrix representation	260
	Linear Bezier segment	260
	Quadratic Bezier segment	261

Cubic Bezier segment	262
12.5 B-splines	264
Cubic B-splines	264
Matrix representation	265
De Boor's algorithm	267
12.6 Exercises	269
Chapter 13 · Transformations	271
13.1 Translation	272
13.2 Scaling	277
13.3 Rotation	280
Rotation in 2D	280
Rotation in 3D	282
13.4 Reflection	284
13.5 Shearing	286
13.6 Combining standard transformations	288
2D rotation around an arbitrary centre	290
3D scaling about an arbitrary centre	293
2D reflection over an axis through the origin	294
2D reflection over an arbitrary axis	295
3D combined rotation	298
13.7 Row-representation	299
13.8 Exercises	300
Chapter 14 · Transformation Analysis	303
Typesetting	304
14.1 Translation analysis	304
14.2 Scaling analysis	308
14.3 Rotation analysis	311
14.4 Composite transformation analysis	315
14.5 Conventions	318
14.6 Applications	319
Pivot transformation	319
Orbit transformation	320
Look-at transformation	322
14.7 Exercises	326
Chapter 15 · Scene Graphs	329
15.1 Concept of a scene graph	330
15.2 Bone structures	332

15.3	Solar systems	336		
15.4	4 Exercises			
Chapt	er 16 · View Transformation	341		
16.1	The Rendering Pipeline	342		
	The concept of the pipeline	342		
	The stages of the pipeline	342		
16.2	Camera transformation	344		
16.3	View transformation	346		
16.4	View operator	349		
16.5	Camera with zoom	351		
16.6	Exercises	354		
Chapt	er 17 · Hypercomplex numbers	357		
17.1	Complex numbers	358		
17.2	Complex number arithmetic	362		
	Complex conjugate	362		
	Addition and subtraction	362		
	Multiplication	363		
	Exponentiation	365		
	Division	366		
17.3	Complex numbers and transformations	368		
	Translation	368		
	Standard rotation	369		
	Standard scaling	370		
	Composite transformation	370		
17.4	Complex continuation of the Fibonacci numbers	371		
	Integer Fibonacci numbers	371		
	Complex Fibonacci numbers	372		
17.5	Quaternions	374		
17.6	Quaternion arithmetic	375		
	Addition and subtraction	375		
	Scalar multiplication	376		
	Normalisation	376		
	Quaternion multiplication	376		
	Quaternion conjugate	378		
	Inverse quaternion	379		
17.7	Quaternions and rotations	379		
	Trigonometrical representation of quaternions	380		
	Euler representation of quaternions	380		


Quaternion exponentiation	381
The quest for the quaternion rotation	382
Unit rotation quaternion	385
17.8 Exercises	389
Annex A · Real numbers in computers	391
A.1 Scientific notation	391
A.2 The decimal computer	391
A.3 Special values	392
Annex B \cdot Notations and Conventions	393
B.1 Alphabets	393
Latin alphabet	393
Greek alphabet	394
B.2 Mathematical symbols	394
Sets	394
Mathematical symbols	395
Mathematical keywords	396
Numbers	396
Annex C · The International System of Units (S	51) 397
C.1 SI Prefixes	397
C.2 SI Base measures	398
C.3 SI Supplementary measure	398
C.4 SI Derived measures	399
Bibliography	400
Index	403

Acknowledgements

We hereby insist on thanking a lot of people who made this book possible: Prof. Dr. Leo Storme, Wim Serras, Wouter Tansens, Wouter Verweirder, Koen Samyn [14] (credited for the chapters Transformation Analysis, Scene Graphs, View Transformation), Hilde De Maesschalck, Ellen Deketele, Conny Meuris, Hans Ameel, Dr. Rolf Mertig, Dick Verkerk, ir. Gose Fischer, Prof. Dr. Fred Simons, Sofie Eeckeman, Dr. Luc Gheysens, Dr. Bavo Langerock, Wauter Leenknecht, Marijn Verspecht, Sarah Rommens, Prof. Dr. Marcus Greferath, Dr. Cornelia Roessing, Tim De Langhe, Niels Janssens, Peter Flynn, Jurgen Leemans, Stef Lantsoght, Hilde Vanmechelen, Jef De Langhe, Ann Deraedt, Rita Vanmeirhaeghe, Prof. Dr. Jan Van Geel, Dr. Ann Dumoulin, Bart Uyttenhove, Rik Leenknegt, Peter Verswyvelen, Roel Vandommele, ir. Lode De Geyter, Bart Leenknegt, Olivier Rysman, ir. Johan Gielis, Frederik Jacques, Kristel Balcaen, ir. Wouter Gevaert, Bart Gardin, Dieter Roobrouck, Dr. Yu-Sung Chang (Wolfram Demonstrations [24]), Prof. Dr. Sy Blinder (Wolfram Demonstrations), Steven De Keninck, Prof. Dr. Mark McClure (Wolfram Demonstrations), Dr. Felipe Dimer de Oliveira (Wolfram Demonstrations), Steven Verborgh, Ingrid Viaene, Kayla Chauveau, Angelika Kirkorova, Thomas Vanhoutte, Fries Carton, Jef Daels, Andries Geens, Angelo Fallein, Jolan Plaum, Charles Derre, Anna Rich and whomever we might have forgotten!

Hereby our special thanks to **Dick Verkerk** for supporting our *Wolfram Application Server* [25]) server in the Netherlands at can.nl





As this chapter offers all the necessary mathematical skills for the full mastery of all further topics explained in this book, we strongly recommend it. To serve its purpose, the successive paragraphs below refresh some required aspects of mathematical language as used on the applied level.

1.1 Algebra

REAL NUMBERS

We typeset the set of:

- \triangleright natural numbers (unsigned integers) as \mathbb{N} including zero,
- \triangleright integer numbers as \mathbb{Z} including zero,
- \triangleright rational numbers as \mathbb{Q} including zero,
- \triangleright real numbers (floats) as \mathbb{R} including zero.

All the above make a chain of subsets: $\mathbb{N} \subset \mathbb{Z} \subset \mathbb{Q} \subset \mathbb{R}$.

To avoid possible confusion, we outline a brief glossary of mathematical terms. We recall that using the correct mathematical terms reflects correct mathematical thinking. Putting down ideas in the correct words is of major importance for profound insight.

Sets

- ▷ We recall writing all **subsets** in between braces, e.g. the **empty set** appears as {}.
- ▷ We define a **singleton** as any subset containing only one element, e.g. $\{5\} \subset \mathbb{N}$, as a subset of natural numbers.
- ▷ We define a **pair** as any subset containing just two elements, e.g. $\{115, -4\} \subset \mathbb{Z}$, as a subset of integers. In programming the boolean values *true* and *false* make up a pair $\{true, false\}$ called the boolean set which we typeset as \mathbb{B} .
- ▷ We define $\mathbb{Z}^- = \{..., -3, -2, -1\}$ whenever we need negative integers only. We express symbolically that -1234 is an **element** of \mathbb{Z}^- by typesetting $-1234 \in \mathbb{Z}^-$.
- ▷ We typeset the **set minus** operator to delete elements from a set by using a backslash, e.g. $\mathbb{N} \setminus \{0\}$ reading all natural numbers except zero, $\mathbb{Q} \setminus \mathbb{Z}$ meaning all pure rational numbers after all integer values left out and $\mathbb{R} \setminus \{0,1\}$ expressing all real numbers apart from zero and one.

Calculation basics

anomation	away was in a	~	b	
operation	expression	a	D	С
to add	a+b=c	term	term	sum
to subtract	a-b=c	term	term	difference
to multiply	$a \cdot b = c$	factor	factor	product
to divide	$\frac{a}{b} = c, b \neq 0$	numerator	divisor	quotient
			or denominator	or fraction
to exponentiate	$a^b = c$	base	exponent	power
to take the root	$\sqrt[b]{a} = c$	radicand	index	radical
return factorial	n! = c			n factorial

We define the **factorial** of a natural argument as the returned product of this argument multiplied with all natural numbers from this number *n* down to 1. Put in symbols:

 $n! = n \cdot (n-1) \cdot (n-2) \cdot \ldots \cdot 3 \cdot 2 \cdot 1$ restricted to $n \in \mathbb{N}$

Furthermore we define 1! = 1 and as well 0! = 1.

Examples:

$$2! = 2 \cdot 1 = 2$$
, $3! = 3 \cdot 2 \cdot 1 = 6$, $4! = 4 \cdot 3 \cdot 2 \cdot 1 = 24$.

We write the **opposite** of a real number *r* as -r, defined by the sum r + (-r) = 0. We typeset the **reciprocal** of a nonzero real number *r* as $\frac{1}{r}$ or r^{-1} , defined by the product $r \cdot r^{-1} = 1$.

We define **subtraction** as equivalent to adding the opposite: a - b = a + (-b). We define **division** as equivalent to multiplying with the reciprocal: $a : b = a \cdot b^{-1}$.

When we mix operations we need to apply priority rules for them. There is a fixed priority list 'PEMDAS' in performing mixed operations in \mathbb{R} that can easily be memorised by 'Please Excuse My Dear Aunt Sally'.

- ▷ First process all that is delimited in between Parentheses,
- \triangleright then Exponentiate,
- ▷ then Multiply and Divide from left to right,
- ▷ finally Add and Subtract from left to right.

Now we discuss the **distributive law** ruling within \mathbb{R} , which we define as threading a 'superior' operation over an 'inferior' operation. In conclusion, distributing requires two *different* operations.

Hence we distribute *exponentiating* over *multiplication* as in $(a \cdot b)^3 = a^3 \cdot b^3$. Likewise rules *multiplying* over *addition* as in $3 \cdot (a+b) = 3 \cdot a + 3 \cdot b$.

However we should never stumble on this 'Staircase of Distributivity' by going too fast:

$$(a+b)^{3} \neq a^{3} + b^{3},$$
$$\sqrt{a+b} \neq \sqrt{a} + \sqrt{b},$$
$$\sqrt{x^{2} + y^{2}} \neq x + y.$$

Fractions

A **fraction** is what we call any rational number written as $\frac{t}{n}$ given $t, n \in \mathbb{Z}$ and $n \neq 0$, wherein *t* is called the **numerator** and *n* the **denominator**. We define the reciprocal of a nonzero fraction $\frac{t}{n}$ as $\frac{1}{\frac{t}{n}} = \frac{n}{t}$ or as the power $\left(\frac{t}{n}\right)^{-1}$. We define the opposite fraction as $-\frac{t}{n} = \frac{-t}{-n} = \frac{t}{-n}$. We summarise fractional arithmetic:

sum	$\frac{t}{n} + \frac{a}{b} = \frac{t \cdot b + n \cdot a}{n \cdot b}$
difference	$\frac{t}{n} - \frac{a}{b} = \frac{t \cdot b - n \cdot a}{n \cdot b}$
product	$\frac{t}{n} \cdot \frac{a}{b} = \frac{t \cdot a}{n \cdot b}$
division	$\frac{\frac{t}{n}}{\frac{a}{b}} = \frac{t}{n} \cdot \frac{b}{a}$
exponentiation	$\left(\frac{t}{n}\right)^m = \frac{t^m}{n^m}$
singular fractions	$\frac{1}{0} = \pm \infty$ infinity (see page 76)
	$\frac{0}{0} = ?$ indeterminate

Powers

We define a **power** as any real number written as g^m , wherein g is called its **base** and m its **exponent**. The opposite of g^m is simply $-g^m$. The reciprocal of g^m is $\frac{1}{g^m} = g^{-m}$, given $g \neq 0$.

According to the exponent type we distinguish between:

$$g^{-3} = \frac{1}{g^3} = \frac{1}{g \cdot g \cdot g} \qquad -3 \in \mathbb{Z},$$
$$g^{\frac{1}{3}} = \sqrt[3]{g} = w \Leftrightarrow w^3 = g \qquad \qquad \frac{1}{3} \in \mathbb{Q},$$

$$g^0 = 1$$
 $g \neq 0.$

Whilst calculating powers we may have to:

multiply $g^3 \cdot g^2 = g^{3+2} = g^5$, divide $\frac{g^3}{g^2} = g^3 \cdot g^{-2} = g^{3-2} = g^1$, exponentiate $(g^3)^2 = g^{3\cdot 2} = g^6$ them.

We insist on avoiding typesetting radicals like $\sqrt[7]{g^3}$ and strongly recommend their contemporary notation using radicand g and exponent $\frac{3}{7}$, consequently exponentiating g to $g^{\frac{3}{7}}$. We recall the fact that all square roots are non-negative numbers, $\sqrt{a} = a^{\frac{1}{2}} \in \mathbb{R}^+$ for $a \in \mathbb{R}^+$.

As well as knowing the above exponent types, understanding the above rules to calculate them is necessary for using powers successfully. We advise memorising the integer squares running from $1^2 = 1$, $2^2 = 4$, ..., up to $15^2 = 225$, $16^2 = 256$ and the integer cubes running from $1^3 = 1$, $2^3 = 8$, ..., up to $7^3 = 343$, $8^3 = 512$ in order to easily recognise them.

Recall that the only way out of any power is exponentiating with its reciprocal exponent. For this purpose we need to exponentiate both left hand side and right hand side of any given relation (see also paragraph 1.2).

Example: Find x when $\sqrt[7]{x^3} = 5$ by exponentiating this power.

$$x^{\frac{3}{7}} = 5 \Longleftrightarrow \left(x^{\frac{3}{7}}\right)^{\frac{7}{3}} = (5)^{\frac{7}{3}} \Longleftrightarrow x \approx 42.7494.$$

We emphasise the above strategy as the only successful one to free base x from its exponent, yielding its correct expression numerically approximated if we wish to.

Example: Find x when $x^2 = 5$ by exponentiating this power.

$$x^{2} = 5 \iff (x^{2})^{\frac{1}{2}} = (5)^{\frac{1}{2}} \text{ or } -(5)^{\frac{1}{2}} \iff x \approx 2.23607 \text{ or } -2.23607.$$

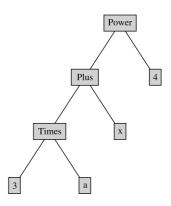
We recall the above double solution whenever we free base x from an *even* exponent, yielding their correct expression as accurately as we wish to.

Mathematical expressions

Composed mathematical expressions can often seem intimidating or cause confusion. To gain transparency in them, we firstly recall indexed variables which we define as subscripted to count them: $x_1, x_2, x_3, x_4, \ldots, x_{99999}, x_{100000}, \ldots$, and $\alpha_0, \alpha_1, \alpha_2, \alpha_3, \alpha_4, \ldots$. It is common practice in industrial research to use thousands of variables, so just picking unindexed characters would be insufficient. Taking our own alphabet as an example, it would only provide us with 26 characters.

We define finite expressions as composed of (mathematical) operations on objects (numbers, variables or structures). We can for instance analyse the expression $(3a + x)^4$ by drawing its **tree form**. This example reveals a Power having exponent 4 and a subexpression in its base. The base itself yields a sum of the variable x Plus another subexpression. This final subexpression shows the product 3 Times a.

Let us also evaluate this expression $(3a+x)^4$. Say a = 1, then we see our expression partly collapse to $(3+x)^4$. If, on top of this, we assign x = 2, our expression then finally turns to the numerical value $(3+2)^4 = 5^4 = 625$.



When we expand this power to its **pure sum expression** $81a^4 + 108a^3x + 54a^2x^2 + 12ax^3 + x^4$, we did nothing but *reshape* its **pure product expression** $(3a + x)^4$.

We warn that trying to solve this expression – which is not a relation – is completely in vain. Recall that inequalities, equations and systems of equations or inequalities are the only objects in the universe we can (try to) solve mathematically.

Relational operators

We also refresh the use of correct terms for inequalities and equations.

We define an **inequality** as any *variable* expression comparing a left hand side to a right hand side by applying the 'is-(strictly)-less-than' or by applying the 'is-(strictly)-greater-than' operator. For example, we can read $(3a + x)^4 \leq (b+4)(x+3)$ containing variables *a*, *x*, *b*. Consequently we may solve such inequality for any of the unknown quantities *a*, *x* or *b*.

We define an **equation** as any *variable* expression comparing a left hand side to a right hand side by applying the 'is-equal-to' operator. For example $(3a+x)^4 = (b+4)(x+3)$ is an equation containing variables *a*, *x*, *b*. Consequently we also may solve equations for any of the unknown quantities *a*, *x* or *b*.